UNITED STATES SECURITIES AND EXCHANGE COMMISSION WASHINGTON, D.C. 20549

FORM 8-K

CURRENT REPORT
Pursuant to Section 13 or 15(d) of the Securities Exchange Act of 1934

Date of Report (Date of earliest event reported): April 14, 2011

CVR PARTNERS, LP

(Exact name of registrant as specified in its charter)

Delaware (State or other jurisdiction of incorporation)

001-35120 (Commission File Number)

56-2677689 (I.R.S. Employer Identification Number)

2277 Plaza Drive, Suite 500
Sugar Land, Texas 77479
(Address of principal executive offices, including zip code)

Registrant's telephone number, including area code: (281) 207-3200

Check the appropriate box below if the Form 8-K filing is intended to simultaneously satisfy the filing obligation of the registrant under any of the following provisions:

- o Written communications pursuant to Rule 425 under the Securities Act (17 CFR 230.425)
- Soliciting material pursuant to Rule 14a-12 under the Exchange Act (17 CFR 240.14a-12)
- o Pre-commencement communications pursuant to Rule 14d-2(b) under the Exchange Act (17 CFR 240.14d-2(b))
- o Pre-commencement communications pursuant to Rule 13e-4(c) under the Exchange Act (17 CFR 240.13e-4(c))

TABLE OF CONTENTS

Item 7.01. Regulation FD Disclosure.
Item 9.01. Financial Statements and Exhibits
SIGNATURES
EX-99.1

Table of Contents

Item 7.01. Regulation FD Disclosure.

On April 14, 2011, CVR Partners, LP, or the "Company," posted an investor presentation to its website at www.cvrpartners.com under the tab "Investor Relations". The information included in the presentation provides an overview of the Company's 2010 performance and includes, among other things, information concerning the fertilizer market. The presentation is intended to be made available to unitholders, analysts and investors, including investor groups participating in forums such as sponsored investor conferences, during the second quarter of 2011. The presentation is furnished as Exhibit 99.1 to this Current Report on Form 8-K.

In accordance with General Instruction B.2 of Form 8-K, the information in this Current Report on Form 8-K and Exhibit 99.1 attached hereto are being furnished pursuant to Item 7.01 of Form 8-K and will not, except to the extent required by applicable law or regulation, be deemed filed by the Company for purposes of Section 18 of the Securities Exchange Act of 1934, as amended, or otherwise subject to the liabilities of that Section, nor will any of such information or exhibits be deemed incorporated by reference into any filing under the Securities Act of 1933, as amended, or the Securities Exchange Act of 1934, as amended, except as expressly set forth by specific reference in such filing.

Item 9.01. Financial Statements and Exhibits

(d) Exhibits

The following exhibit is being "furnished" as part of this Current Report on Form 8-K:

99.1 Slides from management presentation.

Table of Contents

SIGNATURES

Pursuant to the requirements of the Securities Exchange Act of 1934, the registrant has duly caused this report to be signed on its behalf by the undersigned hereunto duly authorized.

Date: April 14, 2011

CVR PARTNERS, LP

By: CVR GP, LLC, its general partner

By: /s/ Edward Morgan

Edward Morgan

Chief Financial Officer and Treasurer



CVR PARTNERS, LP

NYSE: UAN



Following is information about CVR Partners, LP that was included in a presentation by CVR Energy, Inc., the parent company of our general partner, at the 2011 RBS Global High Yield Conference on Thursday, April 14, 2011. To view the presentation in its entirety, please go to http://phx.corporate-ir.net/phoenix.zhtml?c=203637&p=irol-presentations.

Forward-Looking Statements

The following information contains forward-looking statements based on management's current expectations and beliefs, as well as a number of assumptions concerning future events. These statements are subject to risks, uncertainties, assumptions and other important factors. You are cautioned not to put undue reliance on such forward-looking statements (including forecasts and projections regarding our future performance) because actual results may vary materially from those expressed or implied as a result of various factors, including, but not limited to those set forth under "Risk Factors" and "Cautionary Note Regarding Forward-Looking Statements" in the CVR Partners, LP Prospectus and any other filings CVR Partners, LP makes with the Securities and Exchange Commission. CVR Partners, LP. assumes no obligation to, and expressly disclaims any obligation to, update or revise any forward-looking statements, whether as a result of new information, future events or otherwise.





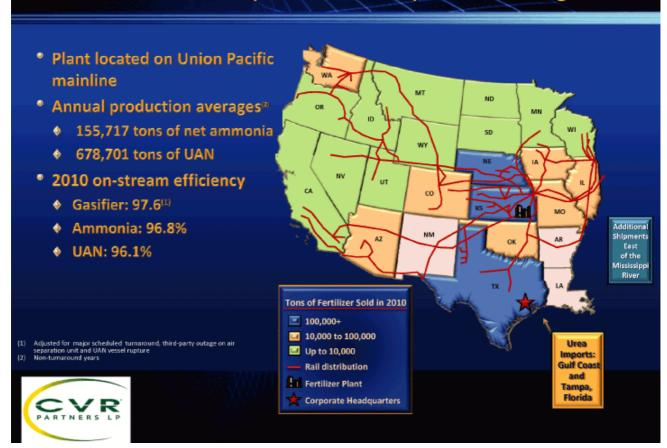


Upgrading low-cost petroleum coke to high-value nitrogen fertilizers

- Geographic advantage located in farm belt
- Publically traded on the NYSE: "UAN"
- Significant feedstock cost advantage versus natural gas producers

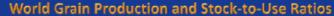


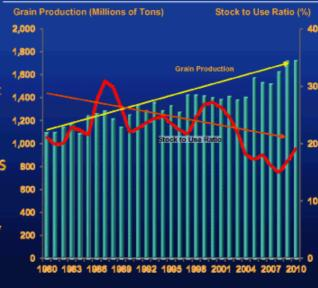
CVR Partners Fertilizer Operations – a competitive advantage



Significant Increase in World Grain Demand

- World demand for grain has increased significantly, leading to increases in grain prices
 - USDA projects U.S. grain stocks to be at 15 year lows
- Grain production is directly tied to nitrogen fertilizer applications
 - Farmland per capita is declining
- Nitrogen fertilizer is the primary determinant of grain yield





te: Grains include barley, corn, oats, sorghum, and wheat. Stock to use ratio is average of inventory to consumption for that year. Years are fertilizer years ending on June 30. Dat of November 18, 2010. urce: USDA





Global Shift in Cost of Production

- North America has shifted from being a high cost region globally to a lower cost region
 - Shale gas has decreased natural gas costs in North America
 - Russian gas to Ukraine increasingly priced on market basis
- U.S. imports nitrogen from Europe, providing a price floor for domestic producers
- CVR Partners does not use natural gas as a feedstock, so cost structure is unaffected by natural gas fluctuations

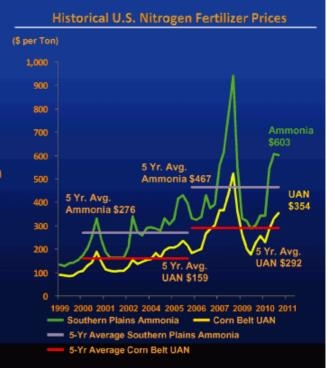




Source: European prices converted from GBP/Therm to \$/MMBtu, based on daily exchange rate Historical Sources: NBP Weekly Spot Rate, Henry Hub Weekly Spot Rate Forecast Sources: NBP Forward Rate 3/7/2011, Henry Hub Futures Nymex Exchange 3/7/2011

Strong Pricing Environment

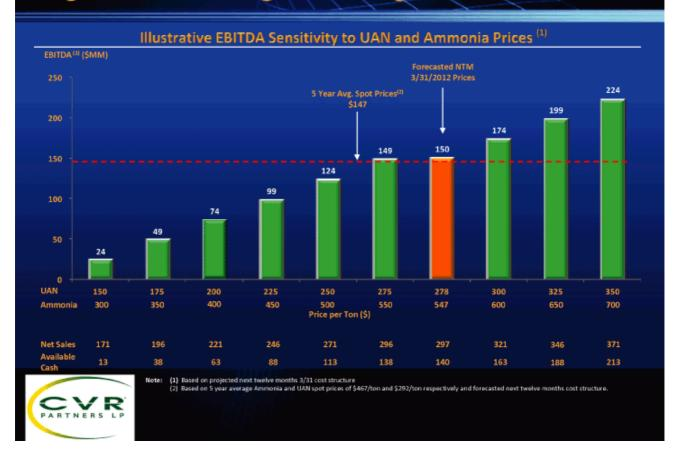
- Robust global grain demand coupled with U.S. capacity reductions has led to significant nitrogen fertilizer price increases
- 5 year average UAN price has increased 84% over previous 5 year average
- UAN commands a premium over ammonia and urea on a nutrient basis
- Projections based on prices of \$278/ton UAN and \$547/ton ammonia, which are below current spot prices





rce: Green Markets Data, Fertecor

Significant Leverage to Nitrogen Fertilizer Prices



CVR Partners Offering

Completed on April 13, 2011

NYSE Ticker:	UAN		
Total units with over-allotment:	\$22.1m common units (30.2%)		
Pricing:	\$16 per LP unit (\$3 higher than original mid-point)		
NTM estimated distribution / yield:	\$1.92 per unit / 12%		
Use of proceeds:	Buy the GP and extinguish IDR's, distribution to Coffeyville Resources, general growth projects including UAN expansion		



CVR Partners Credit Statistics

